
148 Series Datasheet





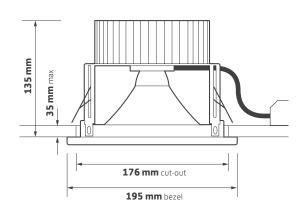
Key Features

- Tunable white luminaire ranging from 2700 6500 K
- Thermally optimised heatsink
- Die-cast twist and lock bezel with frosted hi-light
- Spun aluminium satin etched reflector
- Tridonic SLE Premium module and driver
- DALI control as standard
- Short circuit, overload and temperature protection
- Complements the 110 and 147 Series

Ordering Information

Module Output	Power	Colour	Model Ref.
2000 lm	31 W	2700 - 6500 K	148.001

Technical Drawing



Options

Please select from the options below.

TA300 bezel options	/WH /CH /BA
Lighting Control Panel / XE Touch	LCP/XET
Single Point Connection to an ILEM product	/SPC
Please see accessories sheet	Accessories



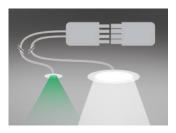
148 Series Options and Accessories



Options



LCP/XET Lighting Control Panel / XE Touch



/SPC Single Point Connection to an ILEM product

Bezel Finish



TA300/WH White bezel



TA300/CH Chrome bezel



TA300/BA Brushed aluminium bezel

Decorative Bezel



TA301 White bezel complete with outer etched glass



TA302 White bezel complete with clear glass

White /WH Chrome /CH Brushed Aluminium /BA



TA303 White bezel complete with centre etched glass



TA305 White bezel complete with clear halo glass

148 Series Options and Accessories

Decorative Bezel

Continued



TA306 White bezel complete with etched halo glass



TA307 White bezel complete with fully etched glass

Corona Bezel



CB301 White corona bezel with outer etched glass



CB302 White corona bezel with clear glass

White /WH Chrome /CH Brushed Aluminium /BA

CB303 White corona bezel with centre etched glass



CB305 White corona bezel with clear halo glass



CB306 White corona bezel with etched halo glass



CB307 White corona bezel with fully etched glass

148 Series Options and Accessories



Accessories



TA351 Etched glass mini reflector



TA310/FROST Frosted vertical halo



TA340 IP54 Clear glass



TA341 IP54 Centre etched glass



TA342 IP54 Full etched glass



TA317 IP44 Prismatic lens



TA343 IP54 Clear polycarbonate



HALOKIT.002 Halo kit - maximum cut-out 250 mm



TA344 IP54 Opal polycarbonate



TA316 IP54 Glass scatter dome